ATTENUATOR TEMPERATURE VARIABLE





EN 16-0736

DATA SHEET

PART SERIES: TVAXX00XXXW1F

FEATURES

Temperature Variable Compact Package Wideband Performance Passive Gain Compensation Rugged Construction MIL-PRF-3933

APPLICATIONS

Power Amplifiers Instrumentation Mobile Networks Point-to-Point Radios Satellite Communications Military Radios Up/Down Converters



GENERAL DESCRIPTION

EMC Technology is the leading authority in temperature variable attenuators. Thermopad[®] temperature variable attenuators have been a highly reliable passive solution for over temperature gain compensation for more than 20 years. All Thermopad[®] products can be qualified for high-reliability and space applications.

ORDERING INFORMATION

Part Identifier: TVAXX00XXXW1F

XX-Temperature Coefficient of Attenuation 1 x 10 ⁻³ dE	/dB/°C
X-Attenuation Shift Negative or Positive	
XX-dB Value	

SPECIFICATIONS

1.0ELECTRICAL

Nominal Impedance:	50 ohms
Frequency Range:	DC-6 GHZ
Attenuation Values Available:	1-10 dB in 1 dB increments
Attenuation Accuracy:	@ 25ºC: ± 0.5 dB @ 1 GHz
VSWR:	1.30:1 Max @ 1 GHz
Input Power	Negative Shifting: 2 watts cw. Positive Shifting: 0.25 watts cw. Full Rated Power to 125°C, Derated Linearly to 0 watts at 150°C.
Temperature Coefficient of Attenuation:	-0.003, -0.004, -0.005, -0.006, -0.007, and -0.009 dB/dB/ºC 0.003, 0.005, 0.006, and 0.007, dB/dB/ºC
Temperature Coefficient Tolerance:	± 0.001 dB/dB/ºC

2.0 ENVIRONMENTAL

Operating Temperature: -55°C to +150°C

3.0 MARKING

Unit Marking:

None

4.0QUALITY ASSURANCE

Sample Inspect Per ANSI/ASQC Z1.4 General Inspection, Level II, AQL=1.0.

Visual and Mechanical Examination for Conformance to Outline Drawing Requirements

Sample Inspection (Destructive Testing).

Select three (3) units from lot and measure DCA every 20°C over the temperature range of

ATTENUATOR TEMPERATURE VARIABLE





EN 16-0736

DATA SHEET PART SERIES: TVAXX00XXXW1F

-55°C to +125°C; Calculate using linear regression, the slope of the curve. Calculate TCA using the following formula:

 $TCA = \frac{Slope}{Attenuation @ 25^{\circ}C}$

Inspection in accordance with 824W107 Test Data Requirements:

No Data Required for Customer

Data Retention – 24 Months

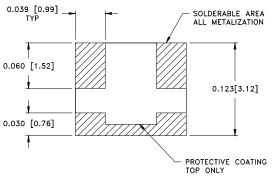
5.0 PACKAGING

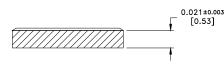
Standard:

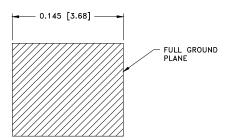
Tape & Reel

6.0 MECHANICAL

Substrate Material: Terminal Material: Workmanship Resistive Element: Metric Dimensions: Alumina, MIL-I-10 Thick Film, Nickel Barrier, Lead Free Plating Per MIL-PRF-55342 Thick Film Provided for reference only







Unless Otherwise Specified: TOLERANCE: X.XXX = ± 0.005